# ASSEMBLY INSTRUCTIONS SKU: BDITFNA



175 Southbelt Industrial Dr Houston, TX 77047

Email: info@eastwestfurniture.net



Description : Diboll Wooden Folding Table Dimension : 59.1".Lx 35.4".W x 29.5".H

Cube Size : 61.4"x41.1"x5.1"

NW: 33 LBS

**GW: 43 LBS** 

## Diboll Wooden Folding Table

### **BEFORE ASSEMBLY**

Thank you for purchasing this quality product. This product has been designed for easy assembly and constructed for durability. Please take the time to read and follow the assembly instructions carefully.

Be sure to check all packing material carefully for small parts which may have come loose inside the carton during shipment. Please separate, identify, and count all parts and metal hardware. Compare with part list to be sure all parts are present.

If hardware is missing or you have difficulty assembling this product, please call for us.

#### **IMPORTANT NOTE:**

- Place all wooden parts on a clean and smooth surface such as a rug or carpet to avoid the parts from being scratched.
- Remove all wrapping material, including staples & packing straps before you start to assemble.
- DO NOT tighten all screws and bolts until completely assembled.
- Keep all hardware parts out of reach of children.

### **PART LIST**

When unpacking, please be careful not to discard any parts with the packaging. Before continuing, please make sure you have the following parts:

NO	Description	Qty	Sketch	NO	Description	Qty	Sketch
А	Тор	1		В	Table Leg	1	

### **HARDWARE LIST**

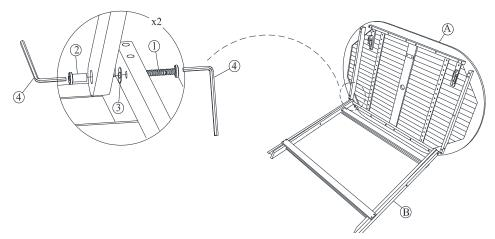
When unpacking, please be careful not to discard any parts with the packaging. Before continuing, please make sure you have all of the following hardware:

NO	Description	Qty	Sketch	NO	Description	Qty	Sketch
1	Bolt (M8x30)	2		2	Nut	2	
3	Washer	2		4	Allen key (M4mm)	2	

## Diboll Wooden Folding Table

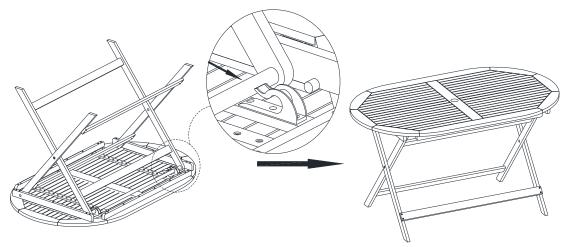
## STEP 1

Attach legs (B) to the top (A) with Bolts (1) and Nut (2) with washers (3). Tighten with the Allen Key (4).



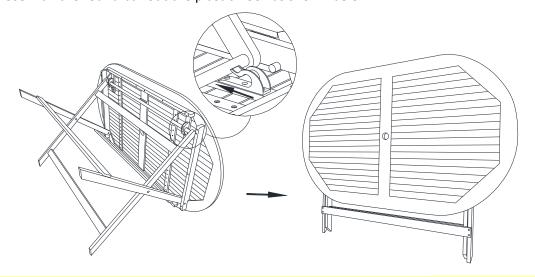
# STEP 2

When open: Push the round bar into the plastic hook as shown below.



# STEP 3

When close: Pull the round bar out the plastic hook as shown below.



# Diboll Wooden Folding Table